

### School Report Card 2022 - 2023

For more detailed information, please visit <a href="https://msrc.mdek12.org">https://msrc.mdek12.org</a>.



# Neshoba Central Elementary School Neshoba County School District



1002 ST FRANCIS DRIVE Philadelphia, MS 39350



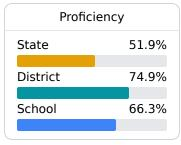
Tiffany Plott tplott@neshobacentral.com

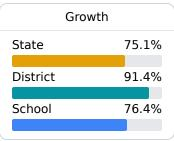
### School Accountability Grade Components

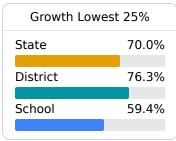
Mississippi's accountability system assigns "A" through "F" letter grades for schools and districts. Grades are based on student achievement, student growth, student participation in testing, and other academic measures.

### Math

Measurements of student performance on the statewide math assessment.

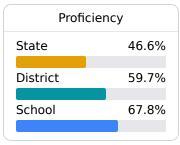


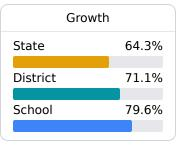


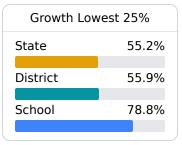


### **English**

Measurements of student performance on the statewide English language arts (ELA) assessment.

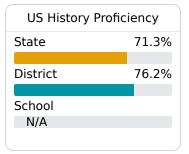


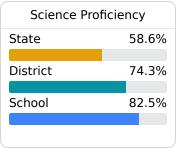


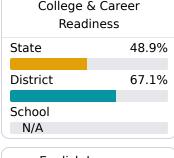


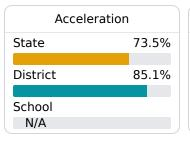
### Other Measures

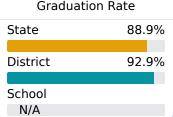
Other measurements of student performance that factor into the accountability grade.

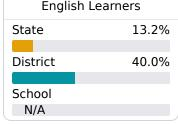






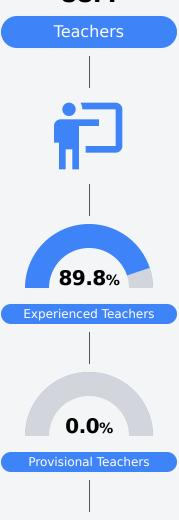






### **Teacher Data**

88.4



100.0%

In-Field Teachers

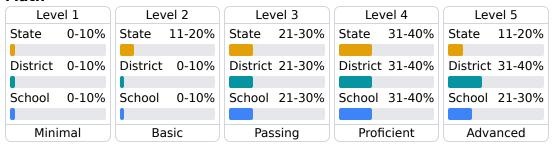


### 2022 - 2023 Neshoba Central Elementary School

## **Detailed Assessment and Other Data Student Performance**

The following information shows each level of student performance on statewide assessments.

### Math

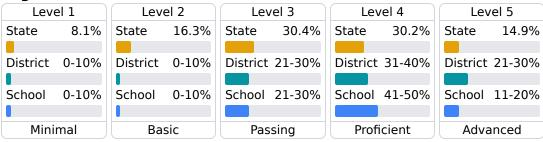


### **Other Data**

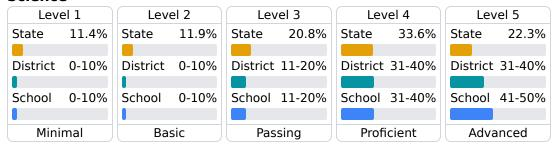


Chronic Absenteeism

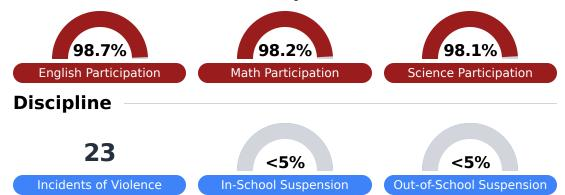
### **English**



#### Science



### Student Assessment Participation



\* Source: 2017-2018 Civil Rights Data Collection

